


USER MANUAL

WTC695

Thank you for purchasing a WeTech® product. This user manual contains important safety and operating instructions for your Passiv charger. Before using your charger, read this manual and all warning instructions with care in order to avoid possible danger.



This product is suitable for the charging of MOTOROLA NNTN8020 and NNTN8023 rechargeable batteries.

Advice:

Batteries can be charged with belt clip.

Safety instructions

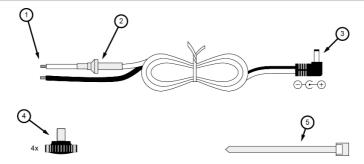
- Installation and the first start of the system should only be carried out by qualified technicians. When installed in a vehicle, the installation specifications of the vehicle manufacturer apply. Fasten the unit only in the interior of the vehicle.
- 2. The fastening material included in delivery is recommended for proper installation.
- 3. The use of rechargeable batteries not explicitly listed in this document may lead to fire.
- The contacts of the product should be cleaned at regular intervals with a dry cloth. Under no circumstances should you use water or other liquids.

Scope of delivery

The following items are included in the scope of delivery:

- 1. Passiv-Charger WTC695
- 1. Holding bracket for WTC695
- 2. Passive accessory set

Start of the system



Passive accessory set

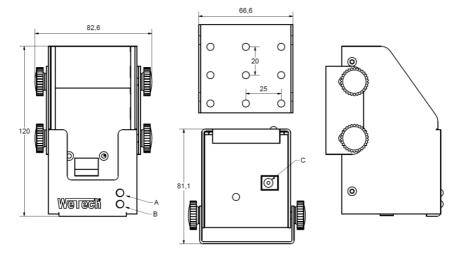
- 1. Connect the strands (1) of the DC cable provided to mains power. Be sure that the approved working voltage and polarity are used.
- Mount the included holding bracket in a suitable place in the vehicle. Mounting screws for the holding bracket are not included in the scope of delivery and must be purchased separately.
- 3. Fasten the charger to the holding bracket using the four knurled screws (4).
- 4. Insert the hollow plug (3) of the DC cable into socket (C) of the charger.
- 5. Secure the connection using the cable tie (5)

Instructions: The DC cable includes a fuse holder (2) whose fuse will be destroyed in case of excess current. You can find information about replacement fuses in the technical data.

Functions

The charging bracket is used for quick charging and maintaining charge. The table below provides information about the function of the displays and the connections of the unit.

Pos.	Designation	Status	Description
Α	LED rear shaft	green	Battery detected.
		red	Quick charging active. Battery capacity under 80%
В	LED front shaft	green	Battery detected.
		red	Quick charging active. Battery capacity under 80%
С	DC socket		DC socket for power supply voltage in accordance with the technical data.



Schematic drawing WTC695

Technical data

Designation	Value		
Working voltage	10.8V 31.2V		
Output voltage	4,2V		
Output current	max. 1050mA		
Fuse	6.3 x 32 mm ² / 2.5A / Inert		
Degree of protection	IP20		
Measurements	120 x 63 x 70 (mm)		
Weight	252g		

Additional instructions

e1 type approval



The e1 type approval from the German Federal Motor Vehicle and Transport Authority confirms that this product is in compliance with the EMC regulations for motor vehicles. Devices with this type approval may therefore be mounted in vehicles without affecting the vehicle's operational permit.

CE conformity declaration



For this product, we confirm that it meets the requirements set forth in the Directive of the Council for Conformity of Legal Regulations of Member States regarding Electromagnetic Compatibility. This declaration applies to all units manufactured in accordance with the production drawings included as a component of this declaration.

WEEE (this symbol applies only in the European Union)



This symbol indicates that the product so labelled may not be disposed of with normal household waste. If you want to dispose of this product, obey the corresponding national laws and regulations in your country or community. The correct disposal of this product supports environmental protection and prevents possible damage to the environment and human health.

Contact

This product was manufactured in Germany by:

 WEMPE Elektronic GmbH
 phone:
 +49 6621 9240-0

 Leinenweberstr. 6
 fax:
 +49 6621 9240-44

 DE-36251 Bad Hersfeld
 website:
 www.wetech.de

 e-mail:
 info@wetech.de